## 11 dBi Fixed Mount 3G/4G/LTE Yagi Directional Antenna



#### **Applications**

- 3G / 4G / LTE Modems & Routers
- 2.4 GHz WiFi / WLAN Access Points
- · 900 MHz Point-to-Point Radios
- Signal Boosters / Amplifiers
- Wireless Backhaul



#### **Product Features**

- 11 dBi Peak Gain
- Compatible with all 3G & 4G/LTE Networks
- · Compatible with most Cellular Modems/Routers
- Very Low Return Loss (VSWR)
- Wide Beamwidth
- Weatherproof, Compact & Light-weight
- N Female Connector on 1 ft Low-Loss Coax
- · Includes pole mounting hardware

#### **Ordering Information**

Part No.	Description
ANT-128-001	Proxicast 11 dBi Yagi Universal Fixed Mount Directional Antenna (700-2700 MHz)

### **General Description**

Proxicast's universal wide-band Yagi antenna is compatible with all 3G and 4G/LTE/xLTE data services from Verizon Wireless, AT&T Wireless, Sprint, T-Mobile, US Cellular, Bell Mobility, Rogers Wireless, Telus, Sasktel, Telcel, Movistar, Digicel and many other operators. It can also be used with 2.4 GHz Wi-Fi access points as well as 900 MHz radio systems.

This small, light-weight, easy-to-install directional antenna improves transmit and receive signals across a wide frequency spectrum range and is ideal for many outdoor applications, including building rooftops, utility poles, surveillance trailers, well sites, remote telemetry units, meters, homes and offices.

With the appropriate adapter cable (not included), this antenna is compatible with USB cellular modems and Mi-Fi Hotspots, external 3G/4G cellular modems and routers from companies such as CalAmp, Cisco, Cradlepoint, MoFi, Digi, Pepwave, Proxicast, and Sierra Wireless. It is also compatible with most signal booster/amplifiers.

For MIMO applications mount 2 identical Yagi antennas at a 90 degree angle to each other.

All outdoor coax connections should be weather-proofed to minimize damage caused by moisture in the connectors or cabling. Use our Self-Bonding silicone tape (ANT-900-002) for fast and easy connection sealing.

# 11 dBi Fixed Mount 3G/4G/LTE Yagi Directional Antenna Proxicast®



# **Electrical Specifications**

Parameter	Rating
Frequency Range	700 - 2700 MHz includes all 2G, 3G, 4G, LTE Bands
Peak Gain	11 dBi
VSWR	≤1.5:1
Vertical Beamwidth	60° / 55°
Horizontal Beamwidth	90° / 70°
Input Impedance	50 Ohm
Polarization	Vertical
Max Input Power	100 W
DC Grounded	Yes

## **Mechanical Specifications**

Parameter	Rating
Connector Type	N Female (jack)
Cable Length	1 ft (300 mm) of LMR 195 low-loss coax
Mounting	Pole or Wall (2.0 in dia. U-bolts & bracket included)
Dimensions	11.4 x 7.9 x 4.7 in (290 x 200 x 120 mm) excluding 4.7 x 3 in (120 x 75 mm) bracket
Materials	Radome: UV stabilized ABS plastic Connector: Brass with Nickel plating Mounting Bracket: Aluminum U-Bolts: Galvanized Steel
Antenna Color	lvory
Weight	28 oz (794 g) including mounting hardware
Operating Temperature	-40°C to +60°C
Max Wind Load	134 MPH ( 217 KIPH)

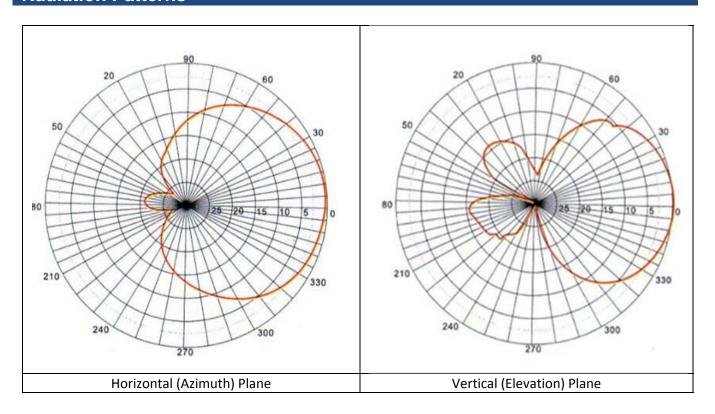
-2 of 5 -

Operation of this device outside the parameter ranges given above may cause permanent damage.

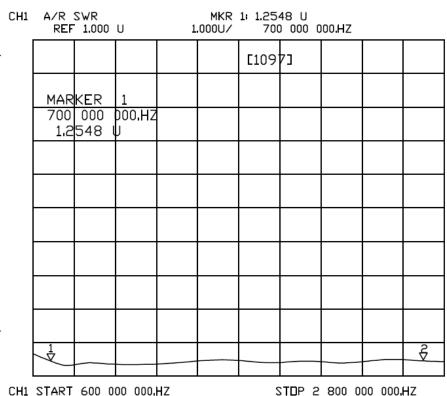
# 11 dBi Fixed Mount 3G/4G/LTE Yagi Directional Antenna



## **Radiation Patterns**



#### **VSWR**



- 3 of 5 -

Data Sheet: Rev B 04/26/18

Disclaimer: Subject to change without notice

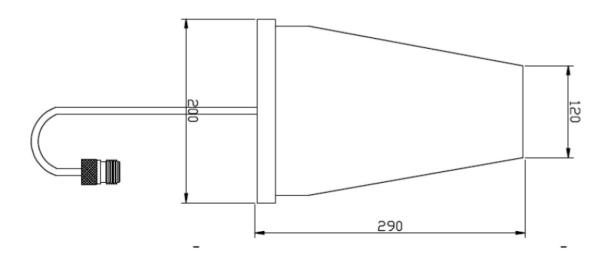
© Copyright Proxicast, LLC. All rights reserved.

www.proxicast.com • 1-877-777-7694

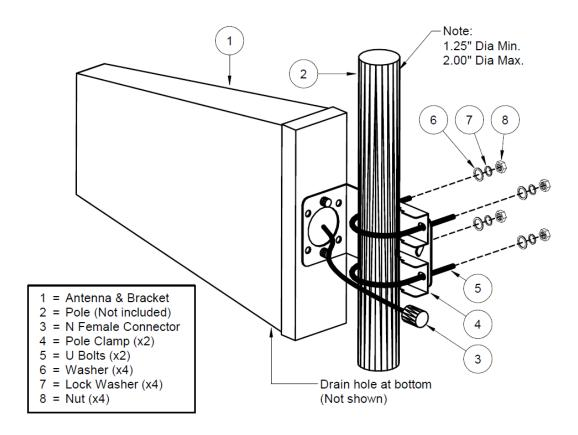


## **Mechanical Dimensions**

#### **Dimensions in millimeters**



#### **Assembly Instructions**



-4 of 5 -

Data Sheet: Rev B 04/26/18

Disclaimer: Subject to change without notice

© Copyright Proxicast, LLC. All rights reserved.

## 11 dBi Fixed Mount 3G/4G/LTE Yagi Directional Antenna



#### **Installation Instructions**

- Determine location of nearest cell tower for your carrier (see opensignal.org or cellreception.com)
- Orient antenna so drain holes point downward
- Mount antenna to 2.0 inch max diameter mast or to wall as high as possible
- Point antenna toward cell tower & away from:
  - other antennas
  - trees & buildings
  - large vertical metal or concrete objects
- Adjust antenna position left/right and up/down tilt to find optimal signal
- Keep coax lead cable as short as possible
- Weatherproof all outdoor coax connectors
- · Observe local safety codes regarding lightning protection, grounding, and mast height

#### **Contact Information**

For the latest specifications, additional product information, worldwide sales and information about Proxicast:

Web: <u>www.proxicast.com</u> Tel: 1-877-777-7694

Email: sales@proxicast.com 1-412-213-2477

Proxicast • 312 Sunnyfield Drive, Suite 200 • Glenshaw, PA 15116 USA

For technical questions and application information:

Email: support@proxicast.com

#### **Important Notice**

The information contained herein is believed to be reliable. Proxicast makes no warranties regarding the information contained herein. Proxicast assumes no responsibility or liability whatsoever for any of the information contained herein. Proxicast assumes no responsibility or liability whatsoever for the use of the information contained herein. The information contained herein is provided "AS IS, WHERE IS" and with all faults, and the entire risk associated with such information is entirely with the user. All information contained herein is subject to change without notice.

The information contained herein or any use of such information does not grant, explicitly or implicitly, to any party any patent rights, licenses, or any other intellectual property rights, whether with regard to such information itself or anything described by such information. Proxicast products are not warranted or authorized for use as critical components in medical, life-saving, or life-sustaining applications, or other applications where a failure would reasonably be expected to cause severe personal injury or death.

Data Sheet: Rev B 04/26/18 -5 of 5 - Disclaimer: Subject to change without notice