Low-Profile LTE + Wi-Fi + GPS 5-in-1 MIMO Antenna



Applications

- Buses, Vans, Trucks
- Police / Fire / Ambulance Vehicles
- Trains
- Taxi Cabs
- Boats



Product Features

- Combines 2 LTE + 2 Wi-Fi + 1 GPS antennas into a single streamlined enclosure
- Ultra Low Profile ~ 1.26 inches tall
- 2x2 MIMO on 3G/4G/LTE and 2.4/5.8 GHz WiFi
- Weatherproof & Impact Resistant
- Compatible with most Cellular/Wi-Fi/GPS Devices
- Omni-Directional 3 dBi Peak Gain
- 16 ft Low-Loss Coax Leads

Ordering Information

Part No.	Description
ANT-500-221	Professional Low-Profile LTE + Wi-Fi + GPS 5-in-1 Combination Screw Mount MIMO Vehicle Antenna

General Description

Proxicast's 5-in-1 LTE/Wi-Fi/GPS antenna is a low-profile, heavy-duty, multi-element design for use in fleet management, mobile video and remote monitoring applications that cost-effectively combines high efficiency and peak gain in a compact easy to install form factor.

Featuring 2 LTE and 2 Wi-Fi elements, it is ideally suited for 2x2 MIMO vehicular modems and routers. LTE coverage includes all bands used by commercial and public safety operators worldwide. Wi-Fi elements cover 2.4 GHz 802.11 b/g/n, 5 GHz 802.11 a/ac and 4.9 GHz public safety WLAN bands. The GPS element has a low noise amplifier (LNA) and covers the GPS L1 band.

Each antenna element includes a 5 meter (16.4 ft) low-loss pre-terminated coax cable.

The durable ABS radome has the lowest profile of any combo antenna and is fully waterproof.

Installation requires only a 1.25 in diameter hole. The included rubber gasket, adhesive pad and mounting nut seal the opening from water and dust.

- 1 of 8 -

A version of this antenna without Wi-Fi support is also available. See part number ANT-500-201.

Data Sheet: Rev C 01/16/19

Disclaimer: Subject to change without notice

© Copyright Proxicast, LLC. All rights reserved.

www.proxicast.com • 1-877-777-7694

Low-Profile LTE + Wi-Fi + GPS 5-in-1 MIMO Antenna



Electrical Specifications

LTE Elements

Parameter	Rating
Frequency Range	698-960 / 1710-2700 MHz includes all 2G, 3G, 4G, LTE Bands
Gain	3 dBi x 2
VSWR	≤ 2.0:1
Input Impedance	50 Ohm
Polarization	Vertical
Max Input Power	50 W
DC Grounded	Yes

Wi-Fi Elements

Parameter	Rating
Frequency Range	2.4 GHz & 5.8 GHz Bands
Gain	3 dBi x 2
VSWR	≤ 2.0:1
Input Impedance	50 Ohm
Polarization	Vertical
Max Input Power	50 W
DC Grounded	Yes

GPS Element

Parameter	Rating
Frequency Range	1575.42 MHz (L1 band)
Gain	28 ± 2dB Typical
VSWR	≤ 2.0:1
Input Impedance	50 Ohm
Polarization	RHCP
Max Input Power	50 W
Noise Figure	1.5 dB
DC Voltage	2.2 - 5.0V
DC Current	5 - 15mA
DC Grounded	No

- 2 of 8 -

© Copyright Proxicast, LLC. All rights reserved.

Data Sheet: Rev C 01/16/19

Disclaimer: Subject to change without notice

Low-Profile LTE + Wi-Fi + GPS 5-in-1 MIMO Antenna



Mechanical Specifications

Parameter	Rating
Connector Type	LTE: SMA Male (plug) Wi-Fi: RP-SMA Male (plug) GPS: SMA Male (plug)
Cable Length (all)	LTE & Wi-Fi: 16.4 ft (5 m) of RG58U low-loss coax GPS: 16.4 ft (5 m) of RG174 low-loss coax
Recommended Ground Plane	8 inch (20 cm) diameter min
Height	1.26 inches (32 mm) above mounting surface
Diameter	Radome: 5.7 inches (143.6 mm) at base Mounting post: 1.25 inches (31 mm)
Weight	2.6 lbs (1.2 kg)
Materials	Radome: UV stabilized ABS plastic Connector: Brass with Nickel plating Adhesive Pad: Urethane Foam
Antenna Color	Black
Operating Temperature	-40°C to +85°C
Environmental Rating	IP67 (waterproof)

-3 of 8 -

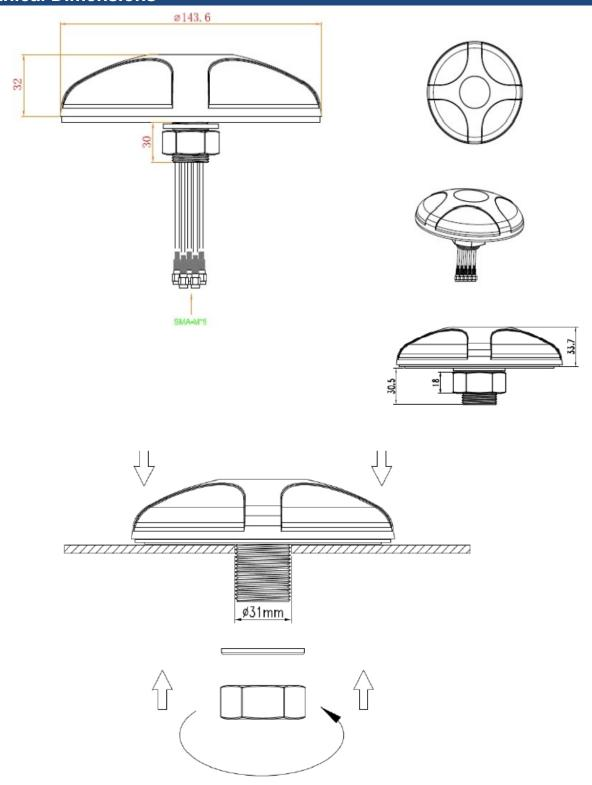
Operation of this device outside the parameter ranges given above may cause permanent damage.

Data Sheet: Rev C 01/16/19

Disclaimer: Subject to change without notice



Mechanical Dimensions

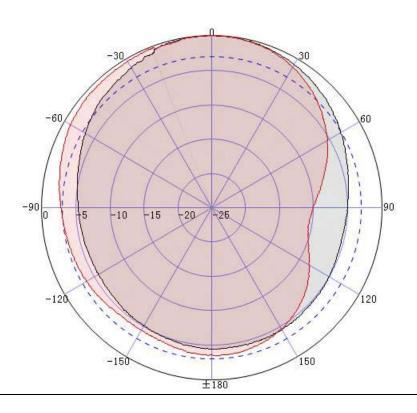


- 4 of 8 -

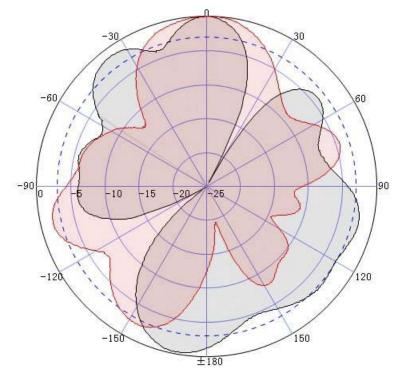


Radiation Patterns

698 MHz



2170 MHz



- 5 of 8 -

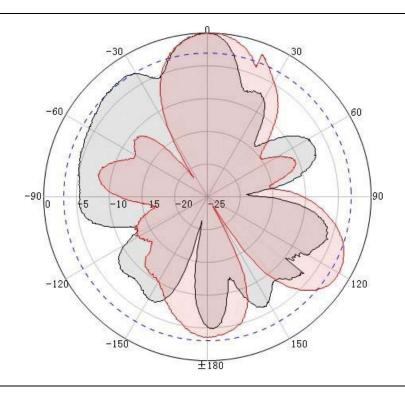
Data Sheet: Rev C 01/16/19 © Copyright Proxicast, LLC. All rights reserved.

Disclaimer: Subject to change without notice

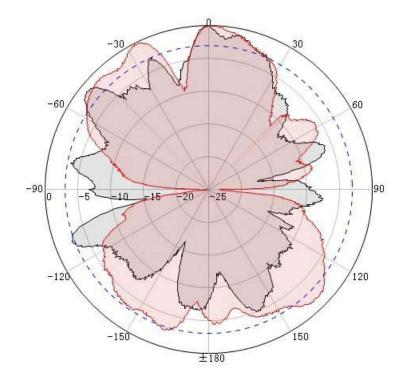
www.proxicast.com • 1-877-777-7694



2450 MHz



5850 MHz



- 6 of 8 -



Product Images



-7 of 8 -

Installation Instructions

- Drill a 1.25" (31mm) hole in flat horizontal metal surface
- Remove mounting nut & washer and feed coax cables through hole
- Remove bottom plastic liner to expose adhesive
- Press antenna into hole and tighten nut & washer from underneath
- Optionally apply a thin bead of silicone caulk around the antenna rim

Low-Profile LTE + Wi-Fi + GPS 5-in-1 MIMO Antenna



Contact Information

For the latest specifications, additional product information, worldwide sales and information about Proxicast:

Web: www.proxicast.com Tel: 1-877-777-7694

Email: sales@proxicast.com 1-412-213-2477

Proxicast • 312 Sunnyfield Drive, Suite 200 • Glenshaw, PA 15116 USA

For technical questions and application information:

Email: support@proxicast.com

Important Notice

The information contained herein is believed to be reliable. Proxicast makes no warranties regarding the information contained herein. Proxicast assumes no responsibility or liability whatsoever for any of the information contained herein. Proxicast assumes no responsibility or liability whatsoever for the use of the information contained herein. The information contained herein is provided "AS IS, WHERE IS" and with all faults, and the entire risk associated with such information is entirely with the user. All information contained herein is subject to change without notice.

The information contained herein or any use of such information does not grant, explicitly or implicitly, to any party any patent rights, licenses, or any other intellectual property rights, whether with regard to such information itself or anything described by such information. Proxicast products are not warranted or authorized for use as critical components in medical, life-saving, or life-sustaining applications, or other applications where a failure would reasonably be expected to cause severe personal injury or death.

Data Sheet: Rev C 01/16/19 - 8 of 8 - Disclaimer: Subject to change without notice